



Planersoftware 3.0 DIGITAL SUPPORT

Planersoftware 3.0 is a professional configurator that enables you to plan windows and doors. In addition, you can export windows and doors in the DWG/DXF or IFC format.

The tool is free of charge and does not require installation.

Learn more about the many functions in Planersoftware 3.0 on the following pages.

Planersoftware 3.0 supports you in planning your windows and doors:

- Planning security
- More efficient working
- High-quality BIM data
- Continuous support

Planersoftware 3.0 THE DIGITAL SOLUTION

You're an architect, planner, engineer, BIM user... and are currently facing these challenges while planning windows and doors?

- · You're having problems finding current product data
- You're having trouble finding the right information
- You're asking yourself whether the element is compatible with your installation situation
- Is the planned window or door element feasible?
- Which window or door element matches my conditions (U value, sound, size, colour, profile sizes for e.g. incidence of light or appearance, installation position, location)
- Lack of visualisation options
- Insufficient technical data

We have just the solution!







BENEFITS OF PLANERSOFTWARE 3.0 PLANNING SECURITY



By testing the maximum sizes and the static predimensioning, you can be sure that you get the planned window or door element (from your window supplier) during construction Automatic calculation of the U_w value and the option to perform isotherm calculation based on any wall structure

SAVE TIME



Infinite window and door selection: choose from predefined elements or easily create your own window and door shapes

You can create 2D sectional drawings from the elements created and download them in DWG, DXF, Word, PDF or PNG format as well as in the 3D formats IFC2x3 or IFC4

C

The product data are continuously updated, meaning you always get latest data here



Digital data exchange with project stakeholders as well as GEALAN experts for planning support



You can create a project and generate specifications (including in GAEB format), an item list, U value overview and more from your configured windows in just a few clicks.

3D

3D visualisation with colouration and the exact profile views for the real window



BENEFITS BIM-COMPATIBLE



By installing the Plug-In, you can open Planersoftware 3.0 with all its functions and benefits right in Revit or ArchiCAD.

- Create your own high-quality BIM windows and doors in just
 a few minutes
- BIM models tailored to the LOG and LOI
- Small BIM model file sizes



Easily design the window and door shapes you need and import them into your Revit project as a Revit family or into your ArchiCAD project as a library part. Revit specialist presenting Planersoftware 3.0 Plug-In (all functions also available in the ArchiCAD Add-On): www.youtube.com/watch?v=2qGBd6410pg



APPLICATION

	Planersoftware 3.0 in the browser	Planersoftware 3.0 as a Revit Plug-In and ArchiCAD Add-On
APPLICATION	Web application	Plug-In in Revit/Add-On in ArchiCAD
EXPORTABLE DATA FORMATS	DWG, DXF, IFC2x3, IFC4, Word, PDF, GAEB-90 (D81), GAEB-XML (X81)	Revit family, ArchiCAD library part
INSTALLATION	No installation required	Plug-In/Add-On installation
COMPATIBILITY	Firefox, Google Chrome, Safari, Internet Explorer, Opera	Autodesk Revit [®] , Graphisoft [®] Archicad [®]



FEEDBACK WHAT ARCHITECTS HAVE TO SAY

"Extremely versatile, extensive configurator with numerous technical and structural physics data; pointers indicating infeasible constructions; very clear information and links to technical data, approvals etc."

"GEALAN takes BIM very seriously, and the open BIM data are also available. Quite exemplary!"

"The manufacturer is compatible with the large CAD systems, pays attention to the LOG and is continuously developing in the area of BIM."

"Extremely detailed and intuitive to use. The visualisation of the products together with the tutorials is excellent."

"The Plug-Ins and object quality are great! Very good objects overall; LOG and LOI are also accurate."



THIRD GOLD IN A ROW

Third time's the charm: the 2022 ARCHITECTS' DARLING® has once more gone to GEALAN in the "Best BIM data offering" category! With 2020 and 2021, this is the third time in the row that the PVC system provider headquartered in Oberkotzau has come out on top, winning over the top-class jury. Repeatedly receiving the ARCHITECTS' DARLING® in gold affirms GEALAN's role as a pioneer in digital planning.

Insights **EXTENSIVE OFFERING**

VISUALISATION IN 2D AND 3D

INFINITE SELECTION OF SHAPES

- Standard windows
- Front doors
- Glazed doors
- Corner windows
- Free structures
- Special shapes
- Sliding doors

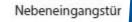
ENTIRE GEALAN PRODUCT RANGE

AA-JU-JU-BA Time Aa-Al-2014 Aa-Al-2014 Auto-Database Al-Al-2014 Al-2014 Al-20	seichnung	CONTRACTOR N
N PAR RACI ARACINITA ANA REDUCTO Inclusion Inclusi	000 MD 1	
RAU AAAKSTIN AN KUUSA en Manner Yosuberer Hotestreburg	LAN-FUTURAB	
AMACINI IR VIII NLOUSE Inflamman Vaskulande Inflamman Vaskulande Inflamman Vaskulande	00 plun	
	(DA 000)	The second se
rscharmen Vasadaerer	ALAN-RONTLIN	
mbaschraßung	ALAN KLOUSE	
	rechanger volumere	Ausselliz • 1











eiliges Stulpfenster, Dreh/Dreh-Kipp

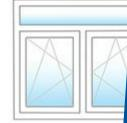
zweiteiliges Stulpfenster, Dreh/Dreh-Kipp groß



veiteiliges Fenster, Dreh-Kipp/Dreh-Kipp



Dreh-Kippfenster mit Brüstung



zweiteiliges Fenster Kipp/Dreh-Kipp mit Oberlicht







dreiteiliges Fenst Dreh-Kipp/



Realistic visualisation of windows of all shapes, as well as sliding doors



ster mit

stung

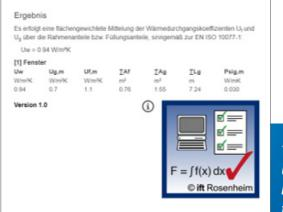
$\begin{array}{l} \textbf{Insights} \\ \textbf{U}_w \text{ VALUE CALCULATION} \end{array}$

On the safe side in just a few clicks: based on your custom configuration, Planersoftware 3.0 calculates a U value for your window of choice in real time.

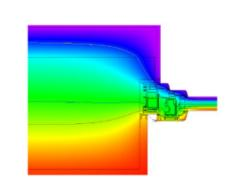


ISOTHERM CALCULATION

Security for your planning: isothermal lines are lines with the same temperature through the building structure connection. Planersoftware 3.0 shows you possible weak points during the planning stage.



You can rely on our data: U value calculation by Planersoftware 3.0 is certified by testing institute ift Rosenheim.



At a glance: the 9.3°C and 12.6°C isothermal lines must run within the design. In addition, the fRsi factor is calculated.

Insights STATIC PREDIMENSIONING

The applicable loads are determined by entering the design parameters and permissible deformation.

	in In Rasberrich						Voditzerin Ja	vereinfachins	Vort	afren 24s 25	i m			
Da.Arerkope							b.1d=3							
Cardonne .								(see 22.5 mil	-	0.12 Mar				
Selandekate	anie .							Macigrafi dar				6		
Settiluderapi									-					
Adduction							n or 10 m							
toricontale h	A.Crimit						keine							
Ossisteriorum	g primali. DIN 180	155 mm	10				82-4-5							
Literage Ve	forming aut Fas	sadenets	ene				L/200, max	15 mm						
	formung in Faesa					-	L/ 900, max	. 5 mm						
Librage Ve	Romang der gebil	liten Scho	ibe:											
									_		1			
Nummer	Profil		ta Ert.		forh. Auslastung aus F ansade					Vorh.	Fassa	de .	Auslastung Prefi	
NR 1	6054 Ptosten	108 mm	nm 1.00 cm/4		19.50 cm ¹ 4					H cm/4	5%		9%	
Summer	Profil	Verbin ks.fue		Verbinder (Ms / ober)		DM. 1	Paya Dr.	Austastury ager A	9 L	Pud-tet.	ny	8 D.C.	Australia	stung L
Nummar FIRL 1	Prefil 0354 Pitelen						Paya Dr.			Paul Dr.		S D4		
		Rs Fuel 6416 Verbind	ten) Xr	hts / oben)	0.22 9			ager A					aper	

The static predimensioning calculates the required inertia torques due to the loads and compares them with your configuration: the final window design is statically analysed based on the installation location, installation situation and the position in the building.

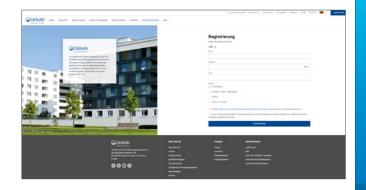
GEALAN INNOVATION MIT SYSTEM

SASH AND MAXIMUM SIZE CHECK

The size requirements for windows and doors are constantly growing. Window systems are being developed for ever larger maximum sizes. Find out quickly and reliably whether your desired element is feasible as planned.



With illustrative graphics, GEALAN's Planersoftware 3.0 helps you plan your projects in real time.



Application IN THE BROWSER

- Register on the GEALAN website: https://www.gealan.de/en/account/registration
- 2. Next, open Planersoftware 3.0: https://www.gealan.de/en/architects-designers/planersoftware Here, click "ACCESS TO PLANERSOFTWARE 3.0" and follow the instructions
- 3. You then have full access to Planersoftware 3.0 in the browser.

AS A PLUG-IN

- 1. Register on the GEALAN website: www.gealan.de/en/account/registration
- Open Planersoftware 3.0: https://www.gealan.de/en/architects-designers/planersoftware Here, click "ACCESS TO PLANERSOFTWARE 3.0" and follow the instructions
- 3. Download the Plug-In for Revit or the Add-On for ArchiCAD here: https://www.gealan. de/en/architects-designers/bim/#solutions-from-gealan

Following installation, you will find the Revit Plug-in in Revit under Add-Ins and the ArchiCAD Add-On in ArchiCAD in the top menu bar.

FAIAN

INNOVATION MIT SYSTEM

- 4. In the Plug-In/Add-On settings, log in with your e-mail and password from the GEALAN home-page.
- 5. After that, you can use the entire scope of functions of the Revit Plug-In/ArchiCAD Add-On.

Support ARCHITECTURAL CONSULTANT

Our in-house Architectural Consultant supports you in planning your windows and doors, covering the following and more:

- Which profile system can be selected
- Feasibility → Sizes, static values
- Colours
- U_w and sound

CONSTRUCTION CONSULTANT

The Construction Consultant connects architects and planners with dealers and window manufacturers and accompanies your object from planning to execution in the area of windows and doors.

PLANERSOFTWARE 3.0/BIM

We would be happy to assist you in using our Planersoftware 3.0 as well as the GEALAN BIM data.





